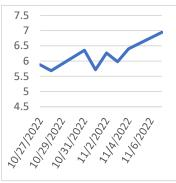


Last Week's Prompt NYMEX



| NYME | EX NG F | utures |
|------------|---------|--------|
| Month | Close | Change |
| | | |
| Dec-22 | 6.944 | 0.544 |
| Jan-23 | 7.244 | 0.490 |
| Feb-23 | 6.936 | 0.407 |
| Mar-23 | 6.087 | 0.214 |
| Apr-23 | 5.157 | 0.139 |
| May-23 | 5.089 | 0.128 |
| Jun-23 | 5.15 | 0.125 |
| Jul-23 | 5.216 | 0.122 |
| Aug-23 | 5.225 | 0.119 |
| Sep-23 | 5.167 | 0.112 |
| Oct-23 | 5.219 | 0.108 |
| Nov-23 | 5.533 | 0.087 |
| Dec-23 | 5.864 | 0.093 |
| Jan-24 | 6.008 | 0.099 |
| Feb-24 | 5.738 | 0.096 |
| Mar-24 | 5.138 | 0.060 |
| Apr-24 | 4.334 | 0.087 |
| May-24 | 4.256 | 0.072 |
| Jun-24 | 4.312 | 0.070 |
| Jul-24 | 4.377 | 0.069 |
| Aug-24 | 4.403 | 0.068 |
| Sep-24 | 4.384 | 0.064 |
| Oct-24 | 4.469 | 0.063 |
| Nov-24 | 4.777 | 0.062 |
| | | |
| 1 YR STRIP | 5.7473 | 0.216 |
| 2023 | 5.6573 | 0.179 |
| | | |

IN THE NEWS

EU, US commit to working to keep high level of US LNG exports to EU

The EU and US have committed to working to keep up a high level of US LNG supplies into Europe in 2023 as part of their alliance on energy security, they said Nov. 7. In a joint statement following a meeting of the EU-US taskforce on energy security in Washington on Nov. 3, the two sides also said they would look to ensure gas supply at prices that reflected market fundamentals. The EU and US in March agreed a joint declaration on energy security that laid out plans for the delivery of an additional 15 Bcm of US LNG to the EU in 2022 compared with 2021, and a further 50 Bcm/year in the following years. As part of the pact, a taskforce was also established to meet regularly to discuss progress. "This year alone, in January through October, approximately 48 Bcm of LNG was exported from the US to the EU, which is 26 ... For more info go to https:// bit.ly/3UBFwNK

U.S. natgas futures jump 9% on colder November

U.S. natural gas futures jumped about 9% to a one-month high on Monday on forecasts for colder weather and more heating demand in mid to late November than previously expected. U.S. natgas futures jump 9% on colder November forecastsU.S. natgas futures jump 9% on colder November forecasts- oil and gas 360. Traders also said futures gained support from a drop in output so far this month and expectations the Freeport liquefied natural gas (LNG) export plant in Texas would return to service soon. Freeport LNG submitted a draft Root Cause Failure Analysis to the Department of Transportation's Pipeline and Hazardous Materials Safety Administration (PHMSA) on Nov. 1, according to sources familiar with the filing. By the end of last week, however, Freeport LNG had not yet submitted a request to r.... For more info go to https://bit.ly/3UF1fEx

Tuesday, November 8, 2022

Prompt Natural Gas (NG) Daily Sentiment

BEARISH

RESISTANCE 7.255 & 7.565 SUPPORT 6.6 & 6.255



| NATURAL GAS | | | |
|-------------|---------|--|--|
| Futures | Close | | |
| NG | \$6.944 | | |
| Volume | 50,304 | | |
| Open Int. | 81,603 | | |

Contact Us



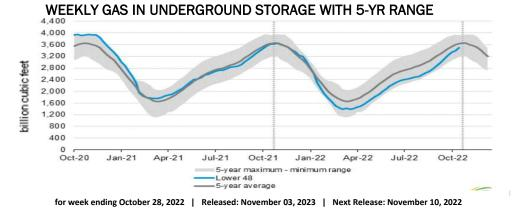
Mansfield Energy Corp

1025 Airport Pkwy Gainesville, GA 30501 www.mansfield.energy

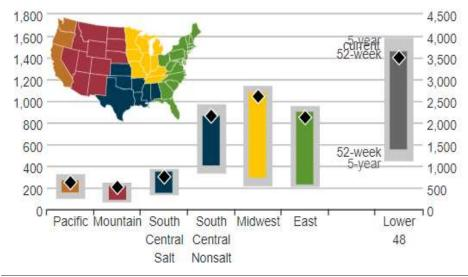
info@mansfieldoil.com Phone: (800) 695 - 6626

Tuesday, November 8, 2022

NATURAL GAS NEWS



UNDERGROUND WORKING NAT GAS STORAGE AS OF 10/28/2022



REGIONAL AVG TEMPERATURES AND DEPARTURE FROM NORMAL

| | Oct 21 | Oct 22 | Oct 23 | Oct 24 | Oct 25 | Oct 26 | Oct 27 | | Oct 29 | Oct 30 | Oct 31 | Nov 01 | Nov 02 | Nov 03 |
|--------------------|-----------|-----------|-----------|-----------|-----------|-----------|-----------|-----|-----------|-----------|-----------|----------------|-----------|-----------|
| East | 51 | 55 | 56 | 58 | 61 | 62 | 58 | 53 | 54 | 54 | 60 | 64 | 61 | 59 |
| Midwest | 52 | 58 | 63 | 64 | 55 | 48 | 45 | 49 | 51 | 50 | 56 | 56 | 58 | 60 |
| South Central | 63 | 67 | 71 | 69 | 62 | 58 | 58 | 58 | 59 | 61 | 63 | 64 | 66 | 69 |
| Mountain | 58 | 56 | 51 | 43 | 44 | 45 | 44 | 46 | 47 | 48 | 51 | 54 | 52 | 44 |
| Pacific | 63 | 56 | 53 | 54 | 55 | 54 | 55 | 55 | 57 | 58 | 58 | 52 | 47 | 43 |
| Lower 48 | 56 | 58 | 59 | 59 | 58 | 56 | 54 | 53 | 54 | 54 | 58 | 60 | 58 | 57 |
| °F below normal | | | | | norr | mal | | | | | °F | abov | /e no | ormal |
| 21.20 1910 15 1410 | ,0 ,9 | 0 v | ,A 10 | N | 0 | , , | 10 4 | 540 | 00 4 | 1014 | S, | , ⁰ | T | 0 |

© 2022 Mansfield Energy Corp. All rights reserved.



EIA Weekly Storage Actual and Surveys for October 28, 2022 Released November 03, 2023

| Range | 95 to 115 | |
|---------------|-----------|--|
| S&P Global | 66 | |
| DTN FRONTIER | 99 | |
| Investing.com | 97 | |

Total Working Gas In Storage

| 35 | 01 | BCF |
|----|----|-----|
| | | |

107 BCF (LAST WEEK) -101 BCF (LAST YEAR) -135 BCF (5-YEAR AVG)

U.S. Natural Gas Supply

Gas Week -

| Average | Daily Values | s (BCF/D): |
|---------|--------------|------------|
|---------|--------------|------------|

Last Year (BCF/d) Dry Production - 97.8 Total Supply - 103.3

Last Week (BCF/d)

Dry Production - 99.1

Total Supply - 104.4

[Next Report: November 10]

U.S. Natural Gas Demand Gas Week -

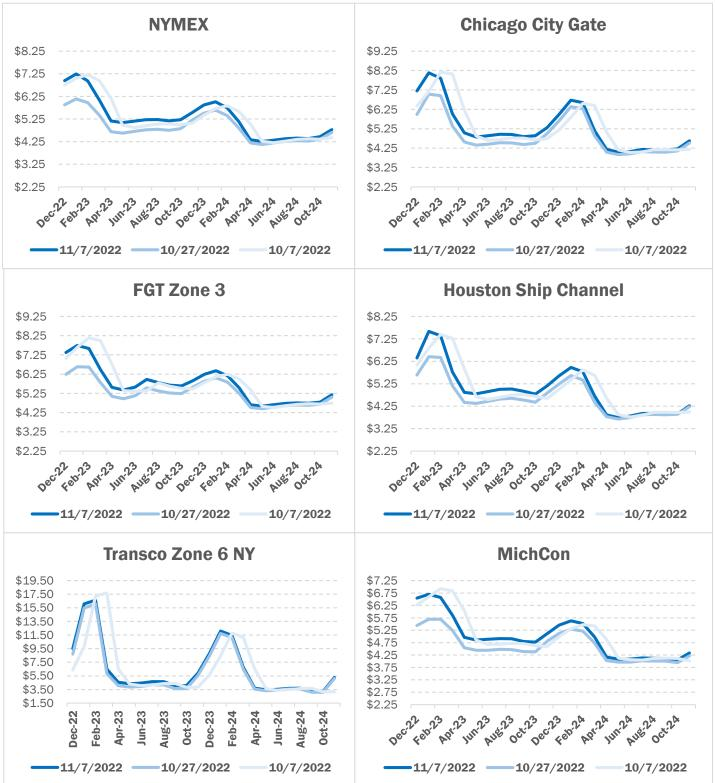
| Average Daily Values (BCF/D): | | | | | |
|-------------------------------|------|--|--|--|--|
| Last Year (BCF/d) | | | | | |
| Power - | 28.1 | | | | |
| Total Demand - | 92.5 | | | | |
| Last Week (BCF/d) | | | | | |
| Power - | 29.3 | | | | |
| Total Demand - | 92.4 | | | | |
| [Next Report: November 10] | | | | | |
| MANSFIELDS' STORAGE FORECAST | | | | | |
| For wook onding 11/4/2022 | | | | | |

For week ending 11/4/2022

90

NATURAL GAS NEWS

NATURAL GAS BASIS FUTURES



© 2022 Mansfield Energy Corp. All rights reserved.

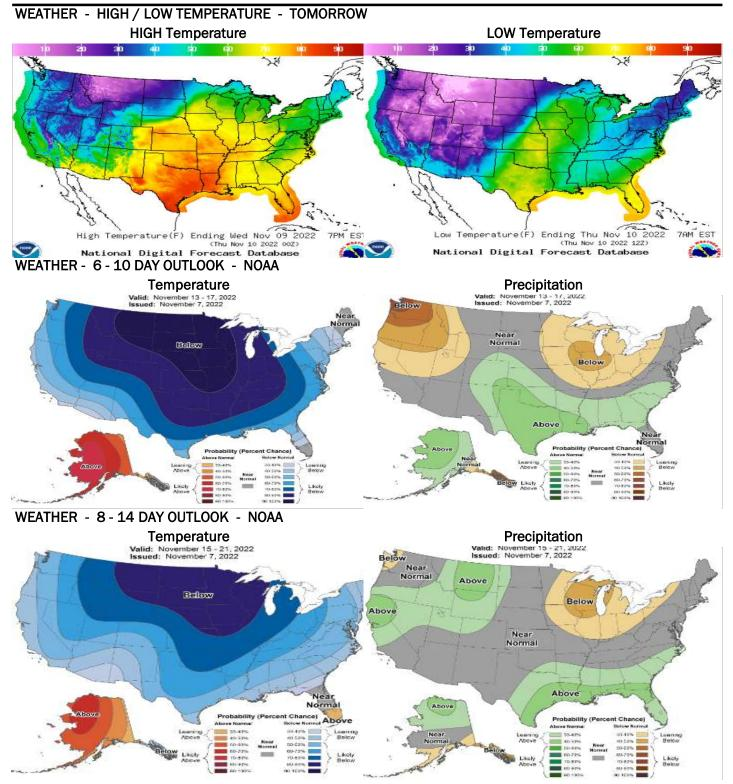
Tuesday, November 8, 2022

NATURAL GAS NEWS

Tuesday, November 8, 2022

NATURAL GAS NEWS





© 2022 Mansfield Energy Corp. All rights reserved.