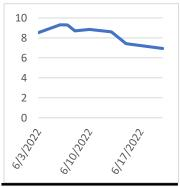
NATURAL GAS NEWS NEWS NEWS NEWS

Tuesday, June 21, 2022

Last Week's Prompt NYMEX



NYMEX NG Futures

Month	Close	Change					
Jul-22	6.944	(0.476)					
Aug-22	6.906	(0.500)					
Sep-22	6.861	(0.509)					
Oct-22	6.85	(0.519)					
Nov-22	6.94	(0.523)					
Dec-22	7.055	(0.519)					
Jan-23	7.146	(0.523)					
Feb-23	6.916	(0.541)					
Mar-23	6.235	(0.671)					
Apr-23	4.998	(0.676)					
May-23	4.894	(0.653)					
Jun-23	4.954	(0.644)					
Jul-23	5.017	(0.637)					
Aug-23	5.009	(0.637)					
Sep-23	4.983	(0.638)					
Oct-23	5.024	(0.644)					
Nov-23	5.218	(0.627)					
Dec-23	5.484	(0.614)					
Jan-24	5.614	(0.617)					
Feb-24	5.45	(0.604)					
Mar-24	5.098	(0.540)					
Apr-24	4.49	(0.348)					
May-24	4.426	(0.325)					
Jun-24	4.478	(0.325)					
1 YR STRIP	6.3916	(0.563)					
2021	6.9523	(0.514)					

IN THE NEWS

Shutdown Extended of Fire-Damaged Texas LNG Export Site

Freeport LNG expects partial operation to resume in early September at its \$13.5-billion liquefied natural gas plant and export terminal in Freeport, Texas, following a June 8 gas leak-triggered fire and explosion in its piping system. But the firm said it could take until the end of 2022 for all repairs and regulatory clearances to enable full operation of the facility—which accounts for about 20% of total U.S. export capacity and about 4% of global capacity. The shutdown has already generated unease in key LNG supply markets, particularly in Europe. The gas release at the plant, located on Quintana Island south of Galveston, created a natural gas vapor cloud that exploded and set fire to nearby piping insulation and cabling in the pipe racks that support gas transfer from storage tanks to the dock on the interco... For more info go to https://bit.ly/30FNHro

U.S. LNG Exports Deliver Energy Security, Economic Stability in Europe

Despite challenges in securing reliable energy sources, Europe still plans to meet net-zero 2050 goals outlined in the European Green Deal. The journey to net-zero is filled with uncertainty as Russia continues to cut energy supply to Europe and additional infrastructure becomes necessary for LNG imports from allies. Stepping up to the plate to meet this challenge, U.S. LNG has become a powerful stabilizing tool in Europe as the region works to increase its supply of natural gas, lower greenhouse gas emissions and wean itself off natural gas from authoritarian regimes like Russia. Evident that U.S. LNG could deliver on these goals, leaders from the United States and Europe announced a deal in March that will see the U.S. commit to boosting LNG supplies to Europe by winter, helping Europe r... For more info go to https://bit.ly/3QFNHro

This Oil Glant Just Shipped Its First LNG Cargo

Iraq has entered the market for liquefied natural gas, with its first shipment ever taking place this week. In a statement, the Iraqi Oil Ministry said that the first shipment was an achievement and quoted the managing director of Basra Gas Company, Malcolm Mayes, as saying it was a "historic moment". The international LNG market has heated up in the past few months as Europe, a major importer of gas, seeks to reduce and eventually eliminate its reliance on Russian pipeline gas. LNG has emerged as the most convenient replacement, and the United States as the biggest supplier so far. Europe has become the top destination for U.S. liquefied natural gas, but the recent explosion at Freeport LNG has compromised the security of future volumes. Looking for diversification, the European Union also recently sealed a deal ... For more info go to https://bit.ly/3QFNHro

Prompt Natural Gas (NG)
Daily Sentiment

BEARISH



RESISTANCE 7.394 & 7.845 SUPPORT 6.687 & 6.431

NATURAL GAS

Futures	Close					
NG	\$6.944					
Volume	47,921					
Open Int.	45,424					

Contact Us



Mansfield Energy Corp

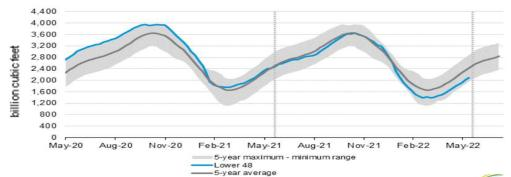
1025 Airport Pkwy Gainesville, GA 30501 www.mansfield.energy

info@mansfieldoil.com Phone: (800) 695 - 6626

NATURAL GAS NEWS







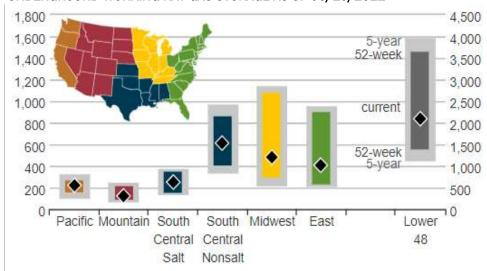
for week ending June 10, 2022 | Released: June 16, 2022 | Next Release: June 23, 2022

EIA Weekly Storage Actual and Surveys for June 10, 2022

Released June 16, 2022

Range 89 to 96 Investing.com 92

UNDERGROUND WORKING NAT GAS STORAGE AS OF 06/10/2022



REGIONAL AVG TEMPERATURES AND DEPARTURE FROM NORMAL

	Jun 03	Jun 04	Jun 05	Jun 06	Jun 07	Jun 08	Jun 09	Jun 10	Jun 11	Jun 12	Jun 13	Jun 14	Jun 15	Jun 16
East	70	68	67	69	69	73	72	69	69	71	76	75	77	77
Midwest	65	63	66	68	68	66	66	65	67	70	74	79	82	79
South Central	75	76	78	80	81	80	80	80	82	85	86	85	85	85
Mountain	66	67	68	69	69	70	73	75	77	76	73	68	69	76
Pacific	64	61	64	65	66	67	69	71	71	68	63	64	69	68
Lower 48	68	67	68	70	70	71	72	71	72	73	75	75	78	77
°F below normal					non	mal					°F	abov	/e no	rma
20 10 15 1410 1	9,	60 Sp	,A 10	N	0	,	KO A	510	9	10 1A	151	10	7/7	0

Total Working Gas In Storage

1999 BCF

97 BCF (LAST WEEK) -437 BCF (LAST YEAR) -398 BCF (5-YEAR AVG)

U.S. Natural Gas Supply Gas Week -

Average Daily Values (BCF/D):

Last Year (BCF/d)

Dry Production - 93.0

Total Supply - 97.9

<u>Last Week (BCF/d)</u>

Dry Production - 95.5

Total Supply - 100.8

U.S. Natural Gas Demand Gas Week -

Average Daily Values (BCF/D):

[Next Report: June 23]

Last Year (BCF/d)

 Power 37.4

 Total Demand 89.7

 Last Week (BCF/d)
 82.4

 Total Demand 86.8

[Next Report: June 23]

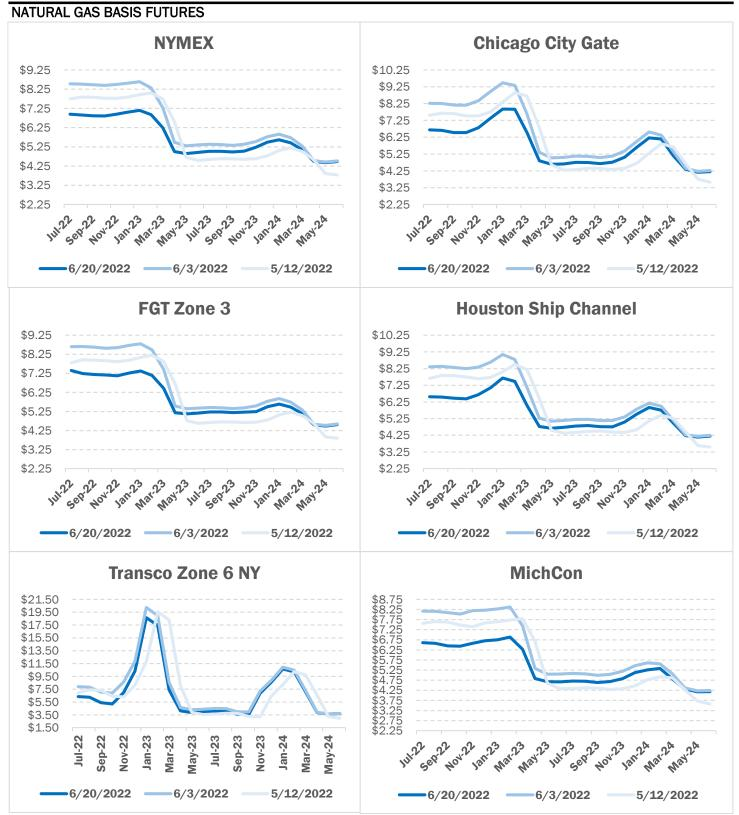
MANSFIELDS' STORAGE FORECAST

For week ending 6/23/2022

90

NATURAL GAS NEWS





NATURAL GAS NEWS



