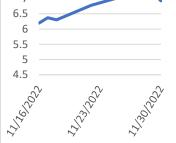


Last Week's Prompt NYMEX



NYMEX NG Futures			
Month	Close	Change	
Jan-23	6.93	(0.305)	
Feb-23	6.818	(0.266)	
Mar-23	6.178	(0.178)	
Apr-23	5.247	(0.042)	
May-23	5.181	(0.033)	
Jun-23	5.256	(0.030)	
Jul-23	5.335	(0.027)	
Aug-23	5.343	(0.026)	
Sep-23	5.288	(0.028)	
Oct-23	5.35	(0.030)	
Nov-23	5.61	(0.036)	
Dec-23	5.976	(0.043)	
Jan-24	6.205	(0.060)	
Feb-24	5.91	(0.043)	
Mar-24	5.18	(0.022)	
Apr-24	4.282	0.015	
May-24	4.202	0.018	
Jun-24	4.27	0.023	
Jul-24	4.341	0.028	
Aug-24	4.368	0.029	
Sep-24	4.327	0.037	
Oct-24	4.416	0.037	
Nov-24	4.721	0.028	
Dec-24	5.151	0.023	
1 YR STRIP	5.7093	(0.087)	
2023	5.6489	(0.067)	

IN THE NEWS

U.S. natgas futures rise on forecasts for cooler December weather

U.S. natural gas futures edged up about 1% to near a one-week high on Tuesday on forecasts for cooler weather through mid-December than previously expected. That price increase, however, was limited by forecasts for less gas demand over the next two weeks than previously expected. In addition to colder weather, which will boost the amount of gas burned to heat homes and businesses, energy traders noted gas demand would also rise in December if Freeport LNG's liquefied natural gas (LNG) export plant in Texas returns to service, as expected. Freeport LNG has said it plans to start producing LNG again in mid-December and reach full capacity of about 2.1 billion cubic feet per day (bcfd) in March. The plant was shut on June 8 due to an explosion caused by inadequate operating and testing procedures, human error and fa... For more info go to https://yhoo.it/3gSf700

Natural Gas Starts Flowing Through New Baltic Pipe

The pipeline–a joint project between Danish Energinet and Polish gas transmission system operator GAZ-SYSTEM– is now fully operational with a capacity of 350 billion cubic feet (10 billion cubic meters) per year, adding another layer of energy security to Europe to counteract Russia's weaponization of gas.

"It's a huge day for us in Europe. After a very intense process, we have reached the target and can open the valves on Baltic Pipe," Torben Brabo, Director of International Relations for Energinet, said in a press release. "The war in Ukraine and the resulting energy crisis have – unfortunately – underlined the importance of this project. By constructing the new gas pipeline, we are helping to fulfill Poland's wish to become independent of Russian gas. Baltic Pipe also helps Poland trans... For more info go to https://bit.ly/3B08yPS

EUROPE LOOKS TO US AND QATAR FOR LONG TERM LNG

European temperatures have dived in the last two weeks of November, kick-starting the gas storage withdrawal season and boosting pricing momentum in Europe's gas market. Russia's shortlived threat to halt gas transits to Europe via Ukraine's Sudzha entry point on 28 November and ongoing discussions in the EU over a proposed cap on gas prices add to the debate. In a sign that Europe is beginning to tire of Russia's intermittent supply and is increasingly seeking long term alternatives, Germany today signed two agreements to import LNG from Qatar's North Field for at least 15 years from 2026. In the US, the gas withdrawal season has also begun, with 80 billion cubic feet (Bcf) taken from storage last week as heavy rains blanketed most of the country following the Thanksgiving holiday. In Asia, colder-than-normal te... For more info go to https://bit.ly/3umllHf

Friday, December 2, 2022

Prompt Natural Gas (NG) Daily Sentiment

BEARISH

RESISTANCE 7.221 & 7.513 SUPPORT 6.722 & 6.515



NATURAL GAS			
Futures	Close		
NG	\$6.930		
Volume	36,902		
Open Int.	158,798		

Contact Us



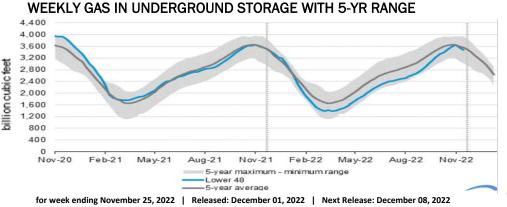
Mansfield Energy Corp

1025 Airport Pkwy Gainesville, GA 30501 www.mansfield.energy

info@mansfieldoil.com Phone: (800) 695 - 6626

Friday, December 2, 2022

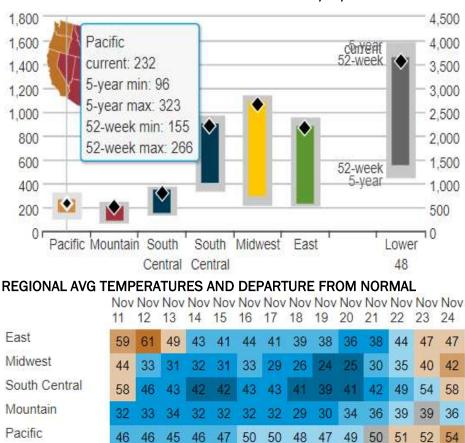
NATURAL GAS NEWS



EIA Weekly Storage Actual and Surveys for November 25, 2022 Released December 01, 2022

NATURAL GAS NEWS

S&P Global	-93
Investing.com	-84



40 42

normal

0

40 37

100

36 36 39 44 47 48

5000

10,000

°F above normal

7=20

15-101

Total Working Gas In Storage

3483 BCF -81 BCF (LAST WEEK) -89 BCF (LAST YEAR) -86 BCF (5-YEAR AVG) U.S. Natural Gas Supply Gas Week -Average Daily Values (BCF/D): Last Year (BCF/d) **Dry Production -**95.7 Total Supply -100.6 Last Week (BCF/d) Dry Production -99.9 Total Supply -103.9 [Next Report: December 01] **U.S. Natural Gas Demand** Gas Week -Average Daily Values (BCF/D): Last Year (BCF/d) Power -28.6 Total Demand -99.7 Last Week (BCF/d) Power -30.3 Total Demand -96.4 [Next Report: December 01]

© 2022 Mansfield Energy Corp. All rights reserved.

ere ere

A10.1

1410,10

49 43 40

52

Lower 48

21 20

°F below normal

1010,15

UNDERGROUND WORKING NAT GAS STORAGE AS OF 11/23/2022

riday, December 2, 2022

NATURAL GAS NEWS

NATURAL GAS NEWS

NATURAL GAS BASIS FUTURES

\$7.25

\$6.75

\$6.25 \$5.75

\$5.25 \$4.75

\$4.25

\$3.75 \$3.25

\$2.75 \$2.25

\$8.25

\$7.25 \$6.25

\$5.25

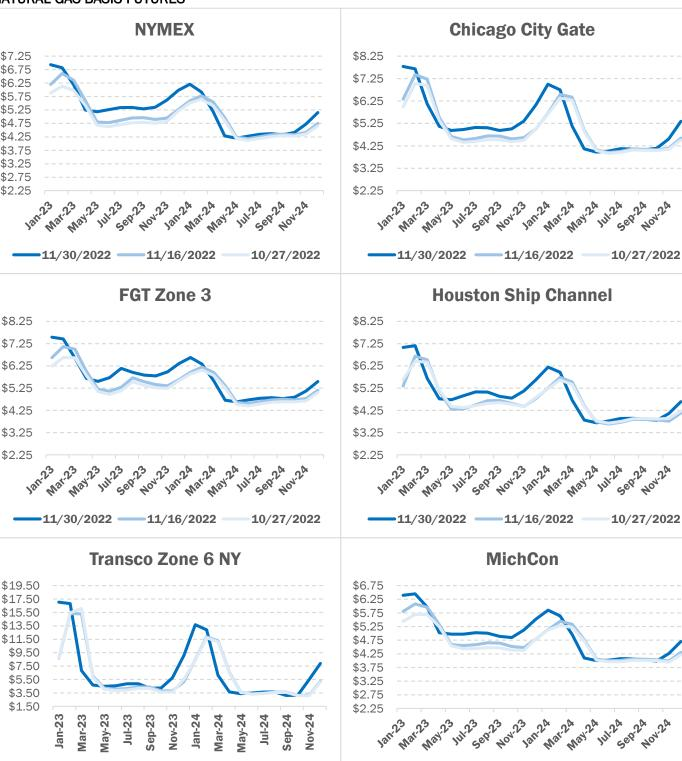
\$4.25

\$3.25

\$2.25

\$19.50

\$17.50



11/16/2022

10/27/2022

-11/30/2022 -

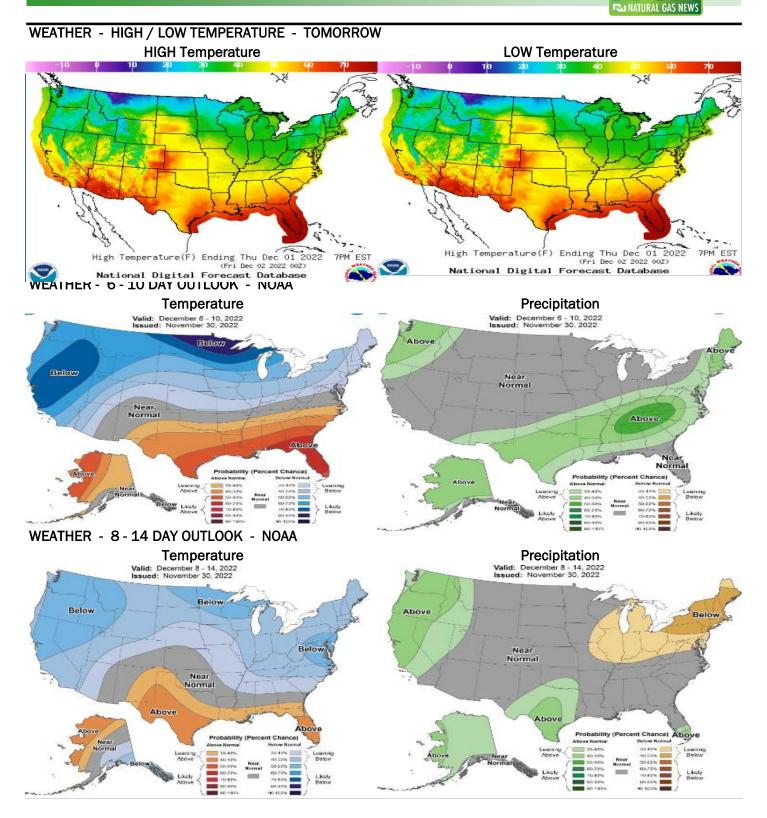
-11/16/2022 -

10/27/2022

-11/30/2022 -

Friday, December 2, 2022

NATURAL GAS NEWS



© 2022 Mansfield Energy Corp. All rights reserved.