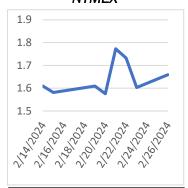


Last Week's Prompt NYMEX



NYMEX NG Futures Month Close Change Mar-24 0.056 1.659 Apr-24 0.045 1.744 May-24 0.044 1.891 0.047 Jun-24 2 1 2 9 Jul-24 2 380 0.046 Aug-24 2.473 0.054 Sep-24 2.460 0.056 Oct-24 0.057 2.534 0.057 Nov-24 2.929 Dec-24 3.414 0.051 Jan-25 3.694 0.047 Feb-25 0.052 3.537 Mar-25 0.052 3.180 0.052 Apr-25 2 953 0.046 May-25 2 990 Jun-25 3.164 0.047 Jul-25 3.348 0.047 Aug-25 3.392 0 0 4 4 Sep-25 0.041 3.351 Oct-25 0.037 3.406 Nov-25 3.740 0.028 Dec-25 4.159 0.014 Jan-26 4.411 0.015 Feb-26 0.017 4.209 1 YR STRIP 2 570 0.051

3.410

2025

IN THE NEWS

Natural Gas News: Facing Volatility

U.S. natural gas futures are experiencing a downturn on Tuesday, with prices dropping below last week's low of \$1.522. This decline effectively erases the gains spurred by Chesapeake's recent announcement of planned production cuts for 2024. Current market movements reflect traders' responses to recent developments in Europe and the impending expiration of the March futures contract. At 13:59 GMT, Natural Gas futures are trading \$1.796, up \$0.052 or +2.98%. The outlook for natural gas prices is currently constrained, primarily due to the unusually mild winter in the United States, which has led to reduced heating demand and increased supplies. Maxar Technologies forecasts significant warmth in the Midwest and eastern U.S., further impacting demand. Natural gas prices have hit a 3-1/2 year low, exacerbated by high ... For more info go to http://tinyurl.com/yr7evzyt

Natural Gas turns flat ahead of US trading

Natural Gas (XNG/USD) is switching to the downside after being up nearly all morning in European trading. The sudden change of heart by traders comes after comments from French President Emmanuel Macron could quickly defused by German Prime Minister Olaf Scholz and NATO Secretary General Jens Stoltenberg saying that European boots on the ground is not an option. This means the situation in Ukraine is not about to escalate further with NATO remaining sidelined.

The US Dollar (USD) is facing a slight blow, with a basket of currencies all advancing against the Greenback. The charge is being led by the Japanese Yen, which is up near 0.50% against the US Dollar. US Traders are bracing for Durable Goods numbers and some confidence indicators later in the US session to be released. Russian gas d... For more info go to http://tinyurl.com/ycjnn36n

LNG Demand Will Surge 50% in Next Decade

"We're seeing signs of that demand growth in emerging Asia," Chief Executive Officer Meg O'Neill said Tuesday in an interview. "There'll be points in time where we'll see a fair amount of new supply arriving, but the demand growth is really likely to absorb that over the course of the coming years." The outlook is one of the most bullish in the industry, as energy companies and environmentalists debate the role of gas in the world's transition to cleaner fuels. Shell Plc, a major LNG supplier, earlier this month pared back its forecast for consumption to an increase of more than 50% by 2040. Woodside has long said that more gas will be needed to complement the expansion of intermittent renewable energy sources, and has flagged it is open to further expansions of its LNG business. Talks wit... For more info go to http://tinyurl.com/yvpv876d

Tuesday, February 27, 2024

Prompt Natural Gas (NG) Daily Sentiment

BEARISH



NATURAL GAS

Futures	Close
NG	\$1.659
Volume	2,280
Open Int.	2,492

Contact Us



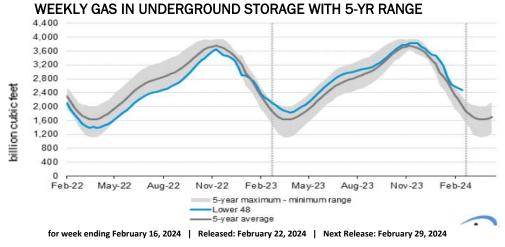
Mansfield Energy Corp 1025 Airport Pkwy Gainesville, GA 30501 www.mansfield.energy

info@mansfieldoil.com Phone: (800) 695 - 6626

0.042

Tuesday, February 27, 2024

NATURAL GAS NEWS



NGN NATURAL GAS NEWS

EIA Weekly Storage Actual and Surveys for

February 16, 2024

Released February 22, 2024

Range	-50 to -70	
S&P Global	-65	
FX Street	-64	
Investing.com	-59	

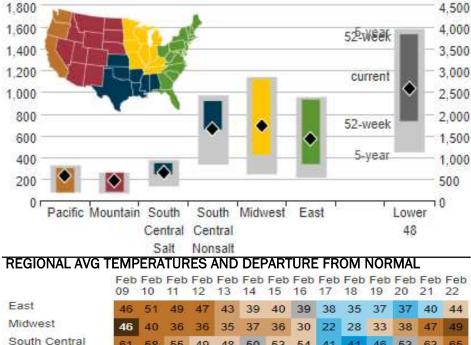
Total Working Gas In Storage

2470 BCF -60 BCF (LAST WEEK) 265 BCF (LAST YEAR) 451 BCF (5-YEAR AVG) U.S. Natural Gas Supply Gas Week -Average Daily Values (BCF/D): Last Year (BCF/d) Dry Production -101.0 Total Supply -105.8 Last Week (BCF/d) Dry Production -104.7 109.9 Total Supply -[Next Report: February 28] **U.S. Natural Gas Demand** Gas Week -

Average Daily Values (BCF/D):		
Last Year (BCF/d)		
Power -	29.6	
Iotal Demand -	116.0	
Last Week (BCF/d)		
Power -	31.3	
Total Demand -	116.4	
[Next Report: February 28]		
MANSFIELD EIA PREDICTION		

-70

UNDERGROUND WORKING NAT GAS STORAGE AS OF 02/16/2024



58 55 50 41 53 65 61 49 48 53 54 41 46 63 Mountain 34 37 33 36 31 32 34 37 38 35 41 46 43 44 Pacific 48 43 45 47 46 45 49 48 49 49 49 44 47 48 Lower 48 45 44 42 41 36 37 40 42 46 47 47 42 41 49 °F below normal normal °F above normal 151010 27 20 9105 5100 7=20 101014 191015 AND 0 .0 1410

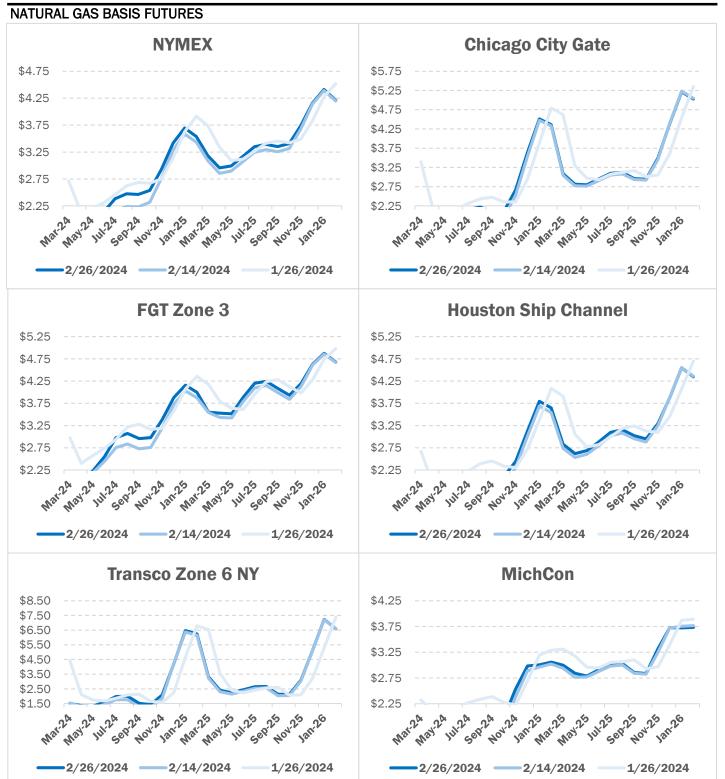
© 2024

Mansfield Energy Corp. All rights reserved.

Tuesday, February 27, 2024

NATURAL GAS NEWS



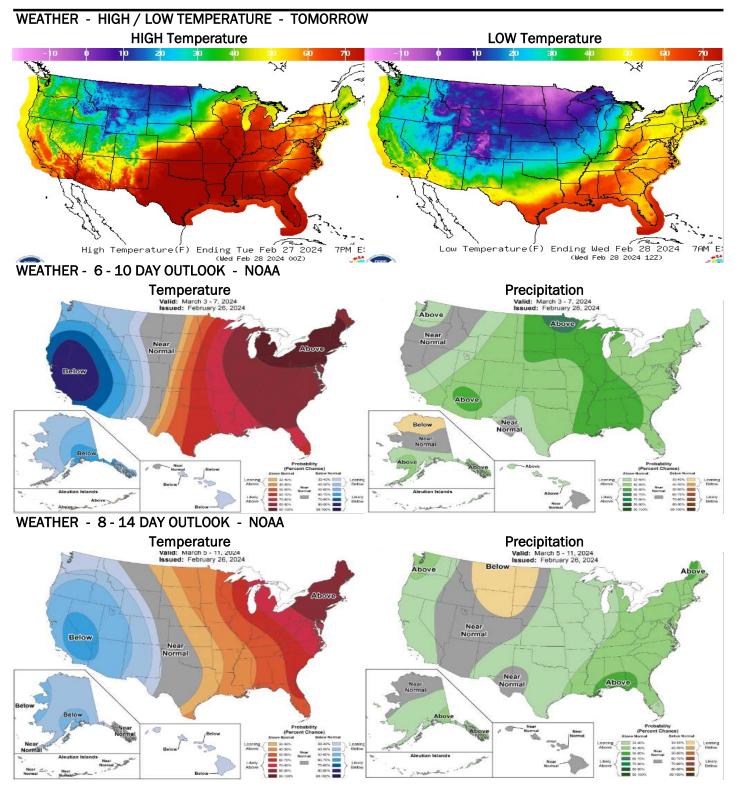




Tuesday, February 27, 2024

NATURAL GAS NEWS





© 2024 Mansfield Energy Corp. All rights reserved.